
incite fire



The **QE20-FP2010 Master User Interface Module** (**MUI**) is used as a replacement for an existing MUI in the field.

It provides the:

- Master keyboard and LED display for the system and All-Zones controls and indications
- LCD display and touchscreen for optional user functions and recall of information

Each kit contains:

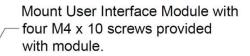
- 1 x MUI module
- 1 x RJ45 ethernet lead, 1500mm long
- 1 x 24V loom with connectors
- 1 x Slide in label for the 8 user buttons
- 1 x Earth lead, 450mm long
- 4 x M4 x 10mm mounting screws
- 1 x Installation guide


QE20-FP2010 QE20 Master User Interface Module Kit

General Specifications*:

Operating voltage:	_18-32Vdc
Operating current:	_70mA typ @ 24V all LEDs off 80mA typ @ 24V all LEDs & LCD on
Operating Temp:	5ºC to +45ºC, 10-93% RH
Ethernet:	_10/100BaseT RJ45 to contrller port 1
GP inputs x 4:	_Clean contact. 10k pull-up to +24V supply. 4band - >20k (Eg. Open), 10k (normal), 680R (alarm), <270R (Eg. Short)
GP outputs:	_Open collector pull down 100mA max <1V on; 30VDC max off. Up to 250uA supervision current when off

*Detailed specifications listed on QE20-FP2010 Installation Guide





All specifications and other information shown were current as of document revision date and are subject to change without notice. Ver 1.01 08/2024